Integrated smart meters Sx405D



Three-phase and single-phase smart meter with integrated RS485 communication port and switching device





SM405D/ST405D

RS485 integrated communication port and switching device



Sx405D are three-phase and single-phase smart meters designed for measurement of electrical energy of residential consumers, with RS485 port and integrated switching module. They support both prepaid and postpaid mode. In prepaid mode, option for credit recharge over optical port is supported. Wide range of measurement values including power quality data in combination with large capacity of load profiles makes these meters a key tool

for utilities for having insight in overall condition of low voltage network. RS485 port allows local communication with meter and remote communication with HES by connecting several meters to RS485 bus communicating with the center over Ethernet/RS485 gateway or similar. All functions are compliant with the following specifications and standards: IDIS, DLMS/COSEM, IEC 62052-11, IEC 62053-21/22/23, EN 50470-1/3 (MID), and M-Bus.

Key features

- Measurement of electrical values
- RS485 communication port for two-way communication
- Internal real-time clock with DST
- Flexible tariff policy with up to 8 tariffs
- Maximum demand
- 230 V/50 Hz or 110 V/60 Hz supported
- Optical port
- Variety of additional input/output options available on demand (relays, pulse outputs, inputs e.a.)
- MID certificate
- DLMS/COSEM
- Fraud detection
- No-power reading and parameterization

- Billing profile
- Fraud profile
- Load profiles
- Power limit
- Event logs
- Measurement of energy quality
- Firmware update
- Prepaid supported
- Functional inputs/outputs
- M-Bus port for G, W, H meters reading (Wireless M-Bus on demand)
- Support for in-home customer display
- High level data security

Measurements

- Measurement of power and energy in both directions and absolute values (A+, A-, |A|, R+, R-, R1, R2, R3, R4, S+, S- and by quadrants)
- Measurement of energies, voltages and currents per phase, network frequency and power factor

Maximum demand

 Programmable maximum demand integration period (typically 5, 10, 15, 30 or 60 minutes)

Multi-rate registration and TOU

 Programmable tariff structure (up to 8 tariffs)

Internal real-time clock with DST

- In accordance with IEC 62054-21
- Automatic DST (Daylight Saving Time) switching
- Backup battery supply (optionally super-capacitor)

Visual communication with meter

- Programmable selection of data and display sequence
- · LED (1000 imp/kWh/kvarh)

Optical port

- Physical layer in accordance with IEC 62056-21
- Communication protocol DLMS/ COSEM

M-Bus micro master port

- Suitable for connection of gas, water or heat meters and in-home display
- Physical layer in accordance with EN 13757-2 (wired M-Bus), communication protocol EN 13757-2/3

Inputs and outputs

 Multiple configurations of 230 V,
5 A relays, low voltage and high voltage inputs/outputs for different functions, available according to

- customer specification
- Exact configuration is defined with customer according to specific order prior to manufacturing process

Prepaid support

 Both Prepaid and postpaid modes are supported. In prepaid mode alarm credit features and credit recharge over optical port are supported

Optional RS485 ports

- · Meter supports up to 2 RS485 ports
- RS485 port 1: allows local communication with meter, data reading and meter parameterization. Suitable for connection of up to 31 meters into single communication loop. Half-duplex RS485 bus with 9600 bit/sec communication speed
- RS485 port 2: used for wired connection of In-Home Display (IHD); supports unidirectional communication with IHD; sending consumption data and consumer messages

Integrated switching module (optional)

- Bi-stable switching module placed under meter cover for remote or local connection/disconnection
- Phase current break up to 100 A, whilst neutral stays closed
- In accordance with IEC 62055-31, UC3
- Minimum 10 000 mechanical disconnections/reconnections under maximum load

Billing profiles

- Billing profile 1: recording billing data at the end of the programmable billing period with automatic reset of maximum demand. Programmable with up to 32 channels
- Billing profile 2: recording billing data in case of fraud detection without reset of maximum demand

Load profiles

- · 4 load profiles for measured values
- 4 M-Bus profiles for registration of measured data from other types of measuring devices (multi-utility)
- Programmable and independent registration periods (5, 10, 15, 30, 60 minutes and 24 hours)

Log books

- · Standard log book
- · Fraud detection log book
- · Disconnector control log book
- · Long power interruption log
- 4 M-Bus event logs which records events from other measuring devices which are connected to M-Bus port

Energy quality measurement

- In accordance with EN 50160
- · Voltage variation registration
- Outage registration (short outage Event counter, long outage – Long power interruption log)
- Under-voltage and over-voltage measurement and registration in Quality Event log book
- Voltage THD and current THD registration

Fraud detection

- Detection of meter cover opening/ closing
- Detection of terminal block cover opening/closing
- Detection of wrong authorization for meter parameterization
- · Detection of strong magnetic field
- · Detection of strong EMF
- Detection of neutral conductor interruption
- Recording of events in the Fraud event log book

Power limiting

Power or current limiting of electrical consumers by defining the

- limit value of power or current in dedicated meter registers
- Programmable Tolerance time and Penalty time

Code Red

 Enables synchronous power limiting of groups (large number) of users in case of irregular situation on distribution network (e.g., lack of power)

Data security

 High level data security including authentication and data encryption

Firmware update

- Firmware is separated to Metrology and Applicative part according to Welmec 7.2, which allows safe update of applicative part of the firmware without need for additional meter verification after firmware update
- Firmware update can be done locally and remotely with no impact on accuracy, parameter configuration or billing data

No-power reading (optional)

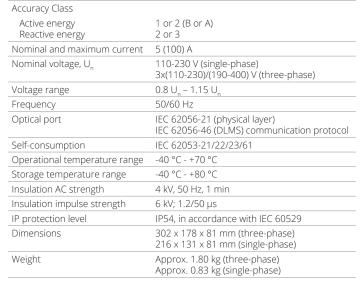
- Local reading via display or via optical port in no power condition
- Integrated battery supply

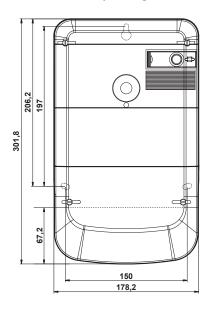
Current terminal block

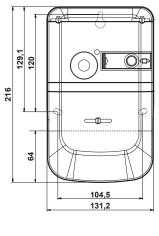
- · For current up to 100 A
- For all types of conductors up to 35 mm²

Compact meter case

- Dimensions and fixing points in accordance with DIN 43857
- High quality, transparent, reinforced, self-extinguishing polycarbonate case
- IP54 protection against water and dust (in accordance with IEC 60529)









Meter&Control d.o.o. | Science Technology Park Belgrade Veljka Dugoševića 54 | 11050 Belgrade | Serbia office@meterandcontrol.com | www.meterandcontrol.com

Solutions for smart energy management